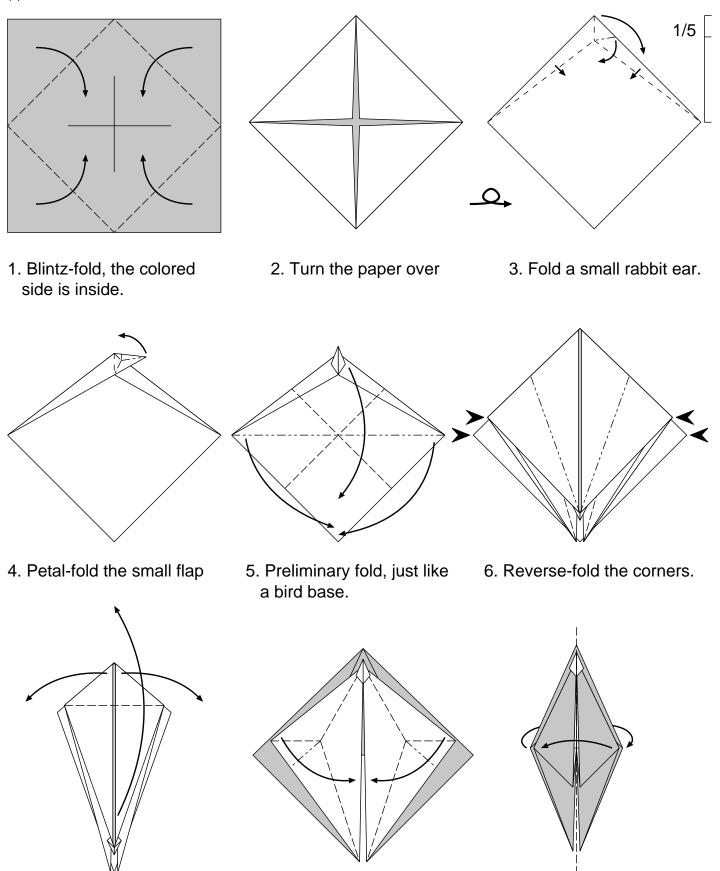
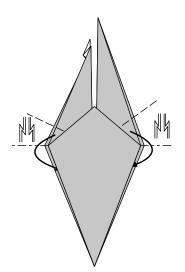
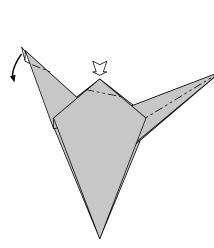
Dragon (c) 1993 K. Weidner



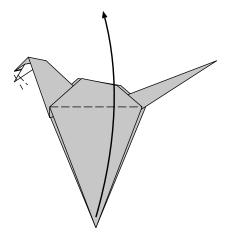
- 7. Pull out the loose paper while folding up the tip. Repeat behind.
- 8. Fold rabbit ears, repeat behind.
- 9. Fold two flaps to the left, repeat behind.



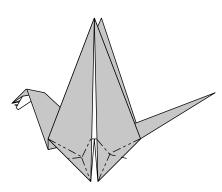
10. Crimp-fold.

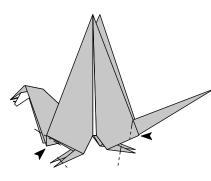


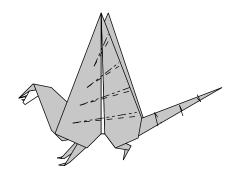
11. Sink the center, narrow the tail, inside reverse fold the head.



12. Fold up both wings, reverse fold the jaw.







- 13. Double-rabbit-ear all four legs.
- 14. Reverse-fold the legs and sink the corners.
- 15. Shape the wings and tail.

